Technical Data

RUANDA



maestre

BAÑOS





AVAILABLE MODELS

60-80-100



60-80-100



60-80-100



35



30

43.5

FRONT AND STRUCTURE FINISHES



DESERT

TECHNICAL SPECIFICATIONS

Structure: Made of 16 mm particle board with desert melamine.

Front: Made of 19mm MDF board, desert melamine with black base.

Handles: Finger pull milled into the front.

Mounting:

*Wall- hung: Includes 2 metal hangers for horizontal and vertical regulation.

*Floor- standing: Include 1 bag of 4 legs in matte graphite and its screws.

FEATURES



Organizer drawer



Adjustable drawer



Soft close



Hettich guides



Cleaning robot easy access



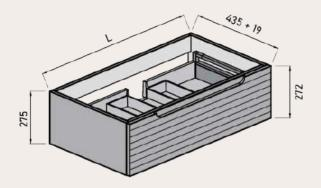
Finger pull

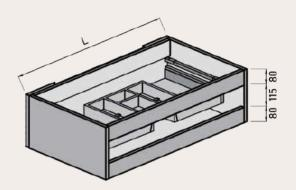




AVAILABLE MEASUREMENTS FOR FURNITURE OF 1 DRAWER (cm)

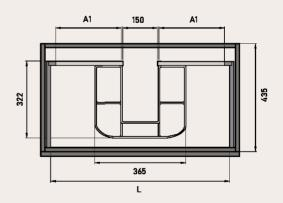
Front view Back view





WIDTH		L	A1
UNIT	60	491	165
UNIT	80	691	265
UNIT	100	891	365

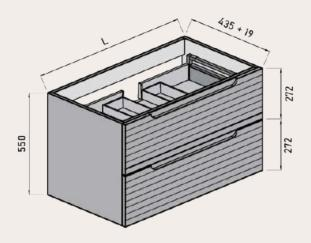
Upper drawer

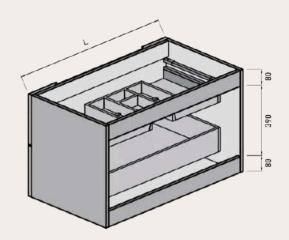




AVAILABLE MEASUREMENTS FOR FURNITURE OF 2 DRAWERS (cm)

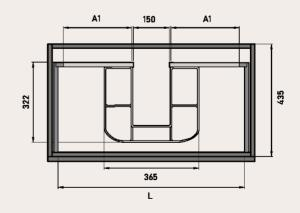
Front view Back view





Upper drawer

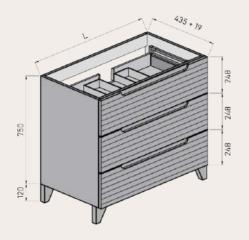
WIDTH	L	A1
UNIT 60	491	165
UNIT 80	691	265
UNIT 100	891	365

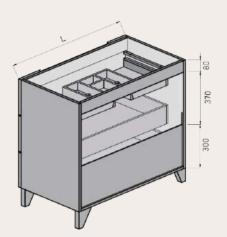




AVAILABLE MEASUREMENTS FOR FURNITURE OF 3 DRAWERS (cm)

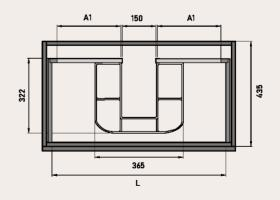
Front view Back view





Upper drawer

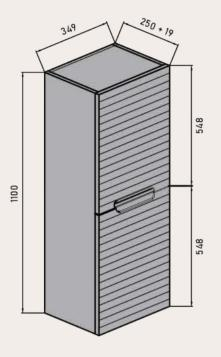
WIDTH	L	A1
UNIT 60	491	165
UNIT 80	691	265
UNIT 100	891	365

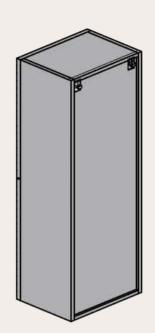


AVAILABLE MEASUREMENTS FOR SEMI-COLUMN (cm)

Front view

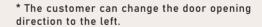
Back view

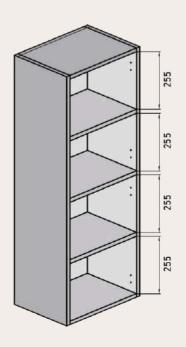


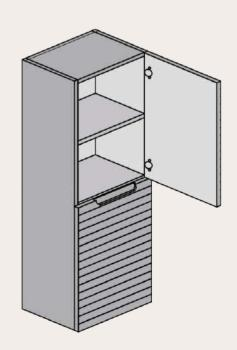


Front view (fixed shelves)

Front view (interior)



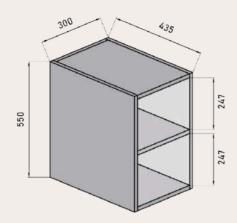






AVAILABLE MEASUREMENTS FOR MODUL (cm)

Shelf module: Front view (fixed shelf)



Front view FURNITURE PLUS SHELF MODULE

